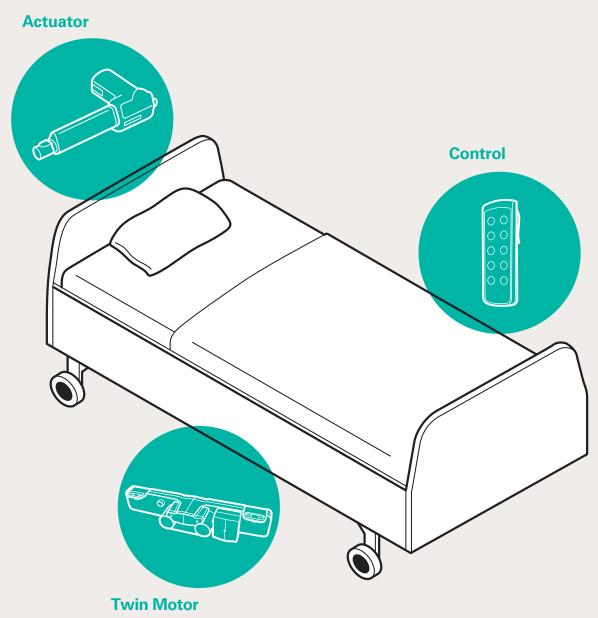

TWIN MOTOR SYSTEM for NURSING HOME BED APPLICATIONS

TiMOTION Provides Flexible, Customized Products, and Tailor-made Solutions





TT1-TWIN MOTOR

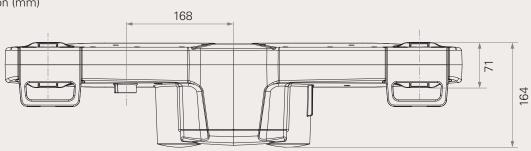


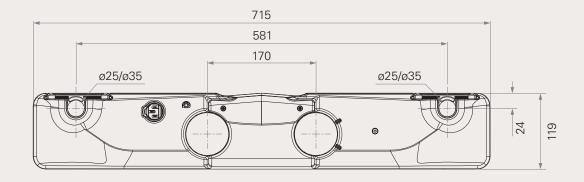
Cost-effective and Easy to Install

Our new and economical TT1 series twin spindle actuator is specifically designed for homecare and patient care facility beds. The TT1 electrical controls come standard with a range of voltages for use in multiple countries. The TT1 is equipped with SMPS and has standby power consumption. Its sophisticated housing design provides reliable mechanical stability as an alternative motor for a medical bed.

Drawing

Standard Dimension (mm)





TT1 Series

· Voltage: 100V AC, 100~240V AC

· Transformer type: SMPS (2.5A / 4A) or Toroidal (4A)

· Max. load: 6,000N (push)

Dimension between shaft: 581mmMax. speed at max. load: 4.6mm/s

 \cdot Stroke: 87mm for backrest; 69mm for footrest

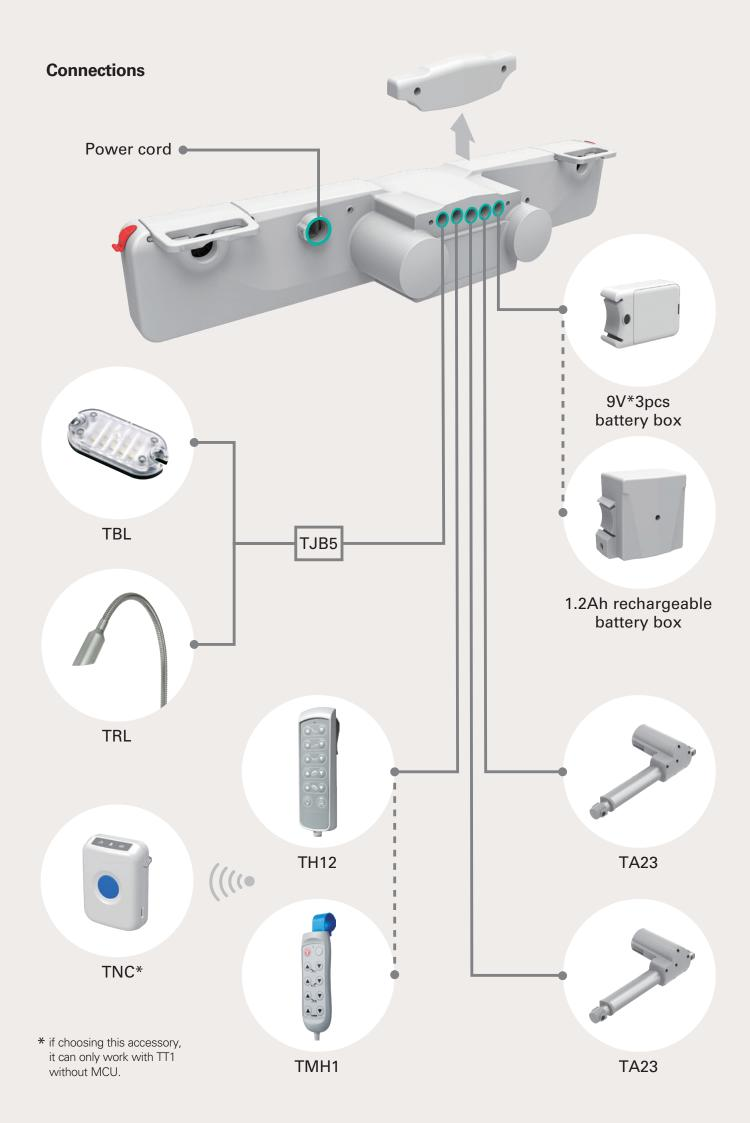
· Quick release option: handle or cable type

 Back-up battery option: 9V*3pcs battery or 1.2Ah rechargeable battery box

Load and Speed								
CODE	Rated Load		Typical	Typical Speed				
	PUSH N	PULL N	Current at Rated Load (A)	No Load (32V DC) mm/s	Rated Load (32V DC) mm/s			
Motor S	peed (2600	RPM, Dut	ty Cycle 10%)					
D	6000	0	3.5	5.2	3.5			
Motor S	peed (3400	DRPM, Dut	ty Cycle 10%)					
В	6000	0	3.5	6.8	4.6			

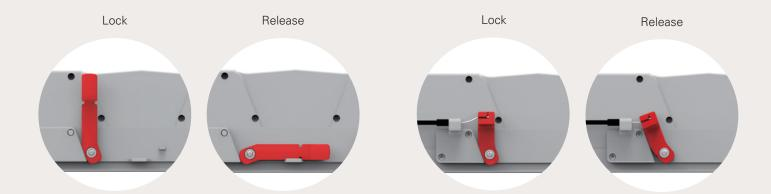
TT1 Ordering Key

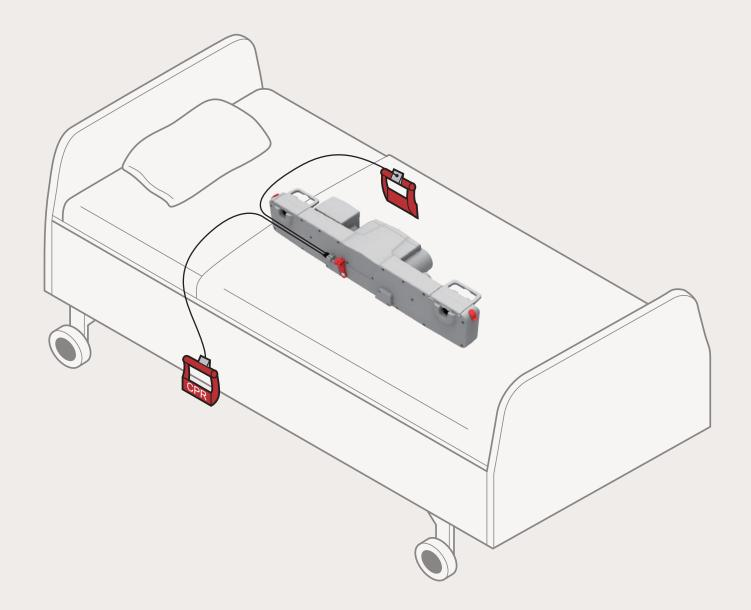
TT1				Version: 20220117-L			
	Voltage	1 = 100V AC	4 = 100~240V AC				
	Motor	2 = 24V					
	Load and Speed	See appendix					
	Plug	1 = EU 2 = US	3 = AU 4 = UK	5 = JP			
	Axle Dimension	1 = ø25mm	2 = ø35mm				
	Stroke	1 = Back rest 87mm, leg rest 69mm					
	Color	2 = Pantone 428C					
	IP Rating	1 = Without	2 = IPX6				
	Quick Release	0 = Without					
	Output Signal	0 = Without					
	Extra Ports for Motors	0 = 0	1 = 1	2 = 2			
	Extra Ports for Handsets	1 = 1	2 = 2				
	Cable Length	2 = Straight, 4000mm					
	Grounding	0 = Without	1 = With				
	Transformer	2 = SMPS (2.5A)	3 = Toroidal (4A)	4 = Toroidal (5A)			
	Back-up Battery	0 = Without	1 = 9V*3pcs battery box	2 = 1.2Ah rechargeable battery box			



Quick Release

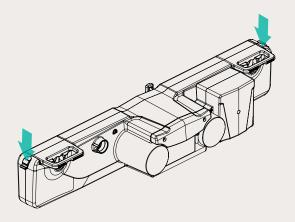
· Handle Type · Cable Type



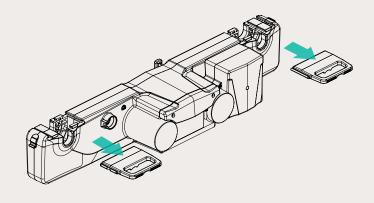


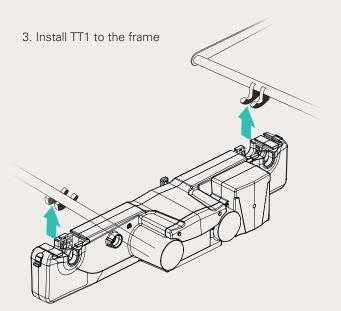
Installation Guide

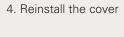
1. Unlock the safety lock and remove the fixed cap

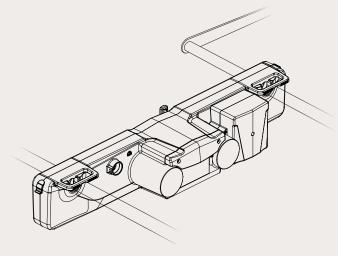


2. Remove the cover









Taiwan & China

Tel +886 2 2219 6633 Email sales.tw@timotion.com

Australia

Tel +61 3 8725 0331 Email sales.tw@timotion.com

Europe

Tel +33 (0)1 74 82 50 51 Email sales.eu@timotion.com

Japan

Tel +81 6 6713 1188 Email sales.jp@timotion.com

USA

Tel (704) 708 6924 Email sales.us@timotion.com

Korea

Tel +82 31 745 1060 Email sales@timotion.co.kr

